



Answered 269,	Skipped 0,	Response	Total 269
---------------	------------	----------	-----------

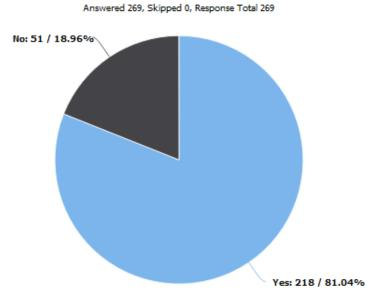
Answer Choice	Selections	% All Question Responses	% All Survey Responses
Yes	225	83.64%	83.64%
No	44	16.36%	16.36%

# Summary Response Total 269

Page 1

Are you opposed to commercial development in the Rio Verde Foothills?

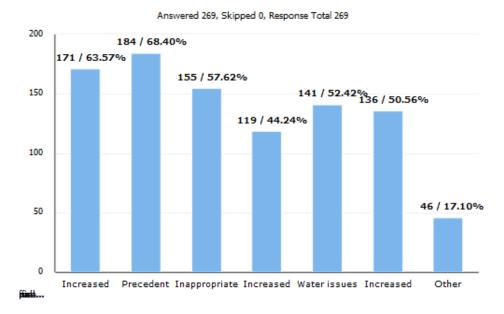
### Are you opposed to this specific development?



#### Answered 269, Skipped 0, Response Total 269

Answer Choice	Selections	% All Question Responses	% All Survey Responses
Yes	218	81.04%	81.04%
No	51	18.96%	18.96%

# What would be your primary concern regarding this development?



#### Answered 269, Skipped 0, Response Total 269

Answer Choice	Selections	% All Question Responses	% All Survey Responses
Increased traffic	171	63.57%	63.57%

Precedent for future development	184	68.40%	68.40%
Inappropriate for our area	155	57.62%	57.62%
Increased noise	119	44.24%	44.24%
Water issues	141	52.42%	52.42%
Increased light pollution	136	50.56%	50.56%
Other	46	17.10%	17.10%

Page 2

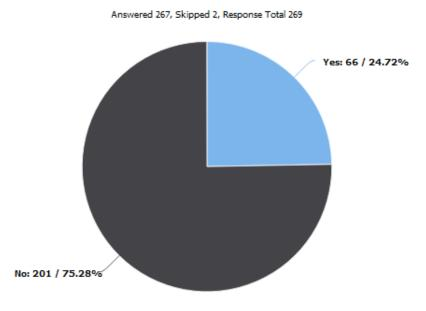
# How many months of the year do you reside in the Rio Verde Foothills?



# Answered 267, Skipped 2, Response Total 269

Answer Choice	Selections	% All Question Responses	% All Survey Responses
Less than 3 months of the year	2	0.75%	0.74%
Less than 6 months of the year	7	2.62%	2.60%
Less than 12 months of the year	20	7.49%	7.43%
Full time resident	238	89.14%	88.48%

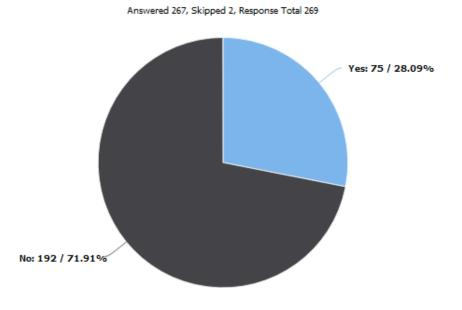
Would you patronize this proposed shopping center if constructed?



Answered 267, Skipped 2, Response Total 269

Answer Choice	Selections	% All Question Responses	% All Survey Responses
Yes	66	24.72%	24.54%
No	201	75.28%	74.72%

Do you believe this type of retail development at the proposed location will be successful based on today's demographics/population base?

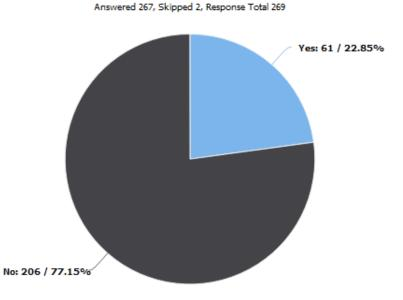


Answered 267, Skipped 2, Response Total 269

	Answer Choice	Selections	% All Question Responses	% All Survey Responses	
--	---------------	------------	--------------------------	------------------------	--

Yes	75	28.09%	27.88%
No	192	71.91%	71.38%

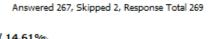
Would you be in favor of signal lights at the entrance of the proposed development if constructed?

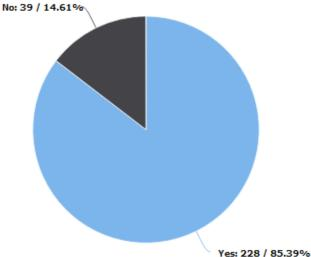


Answered 267, Ski	oped 2,	Response	Total 269
-------------------	---------	----------	-----------

Answer Choice	Selections	% All Question Responses	% All Survey Responses
Yes	61	22.85%	22.68%
No	206	77.15%	76.58%

Would you support a grocery store at the intersection of Alma School Road and Dynamite Boulevard?



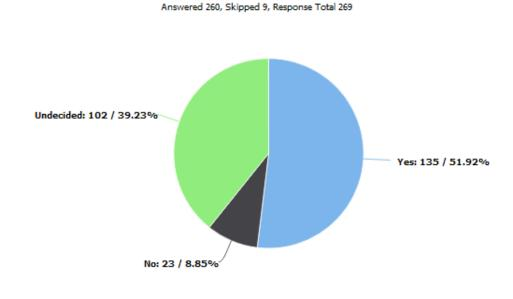


Answered 267, Skipped 2, Response Total 269

Answer Choice	Selections	% All Question Responses	% All Survey Responses
Yes	228	85.39%	84.76%
No	39	14.61%	14.50%

Page 3

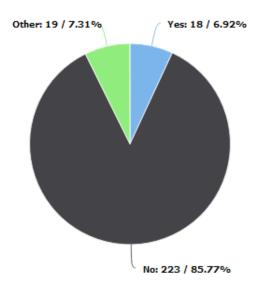
Would you be interested in attending County Supervisor meetings when this proposed shopping center development is on the agenda?



Answered 260, Skipped 9, Response Total 269

Answer Choice	Selections	% All Question Responses	% All Survey Responses
Yes	135	51.92%	50.19%
No	23	8.85%	8.55%
Undecided	102	39.23%	37.92%

The current Maricopa County Comprehensive Plan (Vision 2030) for our area only allows residential development. Are you in favor of revising the Comprehensive Plan to allow for commercial development?



Answer Choice	Selections	% All Question Responses	% All Survey Responses
Yes	18	6.92%	6.69%
No	223	85.77%	82.90%
Other	19	7.31%	7.06%

